



# FRS Classic







**Decubitus Abdomen** 



- •Improve Productivity Migrating exams to standing positions helps to improve productivity.
- •Simplicity A simple, durable design, minimizes the potential for down-time.
- •Protect Your Investment The single-receptor design protects your DR investment by not requiring panel movement between two receptor locations.
- •Minimal Learning Curve Traditional floor mounted design means no complicated learning curve for technologists.
- •Industry's Best Warranty 5 year parts warranty, standard, ensuring a low cost of ownership.



# The FRS is an exceptional value, both in functionality and cost of ownership.

# The FRS comes standard with a 5 year parts warranty to back up the claims.

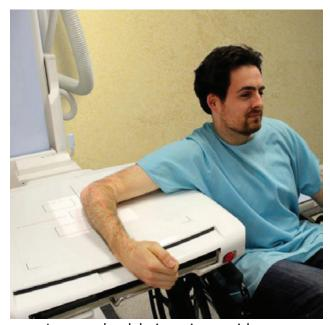


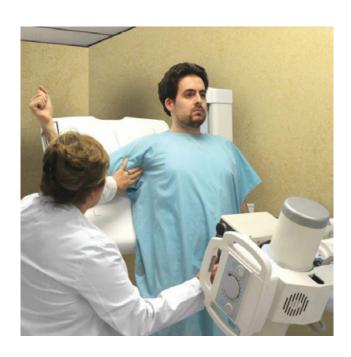
Image wheelchair patients with ease.

# **Improve Productivity**

Migrating exams to standing positions helps to improve productivity.

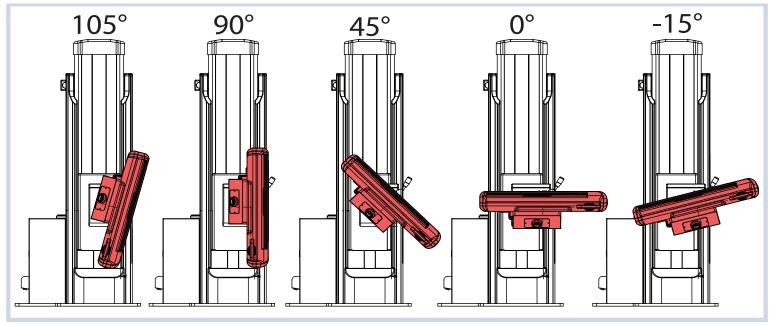
## **Quality and Value**

Hospital grade equipment that can handle the busiest of clinics or hospital environments.





### **ROTATION RANGE 105° TO -15° IN 5° INCREMENTS**



#### AVAILABLE IN RIGHT AND LEFT LOAD/SHOOT POSITIONS

# **System Description**



#### Motorized, elevating detector stand

- Footswitch and hand button operation
- -15° to +105° manual cabinet rotation in 5° increments
- Available with (choose one):
  Mounting plate for fixed DR
  Detector tray for wireless DR
- Removable 103 line, 10:1 grid
- Collision sensing and emergency shut-off

#### **Floor Mount Tubestand**

- 8 foot floor rail
- Manual, fully counterbalanced movement
- Electric locks
- Tube rotation: ± 135°

#### **Mobile Table with 500 Pound Patient Capacity**

• 500 Pound Patient capacity

#### **Certified Manual Collimator**

- LED light source
- Patient positioning LASER

#### **Configuration Flexibility**

- 30kW to 80kW generators
- Compatible with all DR solutions



www.amradmedical.com



